

3382 Glenwood Blvd. · Reminderville, Ohio 44202 - Municipal Building · Phone 330-562-1234 · Fax 330-562-9548

# ARCHITECTURAL BOARD OF REVIEW FILING AND PLAN PROCEDURES

The Architectural Board of Review board for the Village of Reminderville meets on the **fourth Monday** of each month at 7:00 p.m. in Council Chambers at the Village of Reminderville Municipal Center. Filing deadline is **two (2) weeks** prior to the meeting date. Any submissions after the filing deadline will not be heard. *Applicants are required to be in attendance*.

**Applicable projects:** new construction (residential/nonresidential), additions, decks, docks, fences, and sheds all require ABR approval.

## Submission shall be as follows:

- 1. Three (3) sets of construction quality drawings that will include:
  - a. Front, rear, and each side elevation
  - b. Foundation plan
  - c. Floor plan for each floor depicting outlets, switching, lighting, and smoke detectors
  - d. Cross section detail (a ¼" per foot scale is required for elevations, foundation, and floor plan)
  - e. Site plan
- 2. Five (5) copies of the topographical plan (new construction only)
- 3. Color photographs are required for each submission as follows:
  - a. Adjacent properties in single family developments
  - b. The area to be improved in the case of additions
- 4. Landscaping, site lighting, and signage (commercial construction only)
- 5. Material samples (brought to meeting)

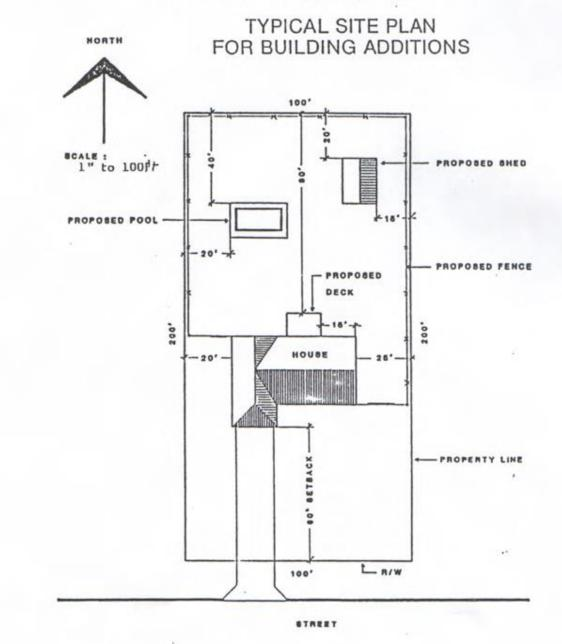
### Any incomplete submissions will be deferred to the next meeting.

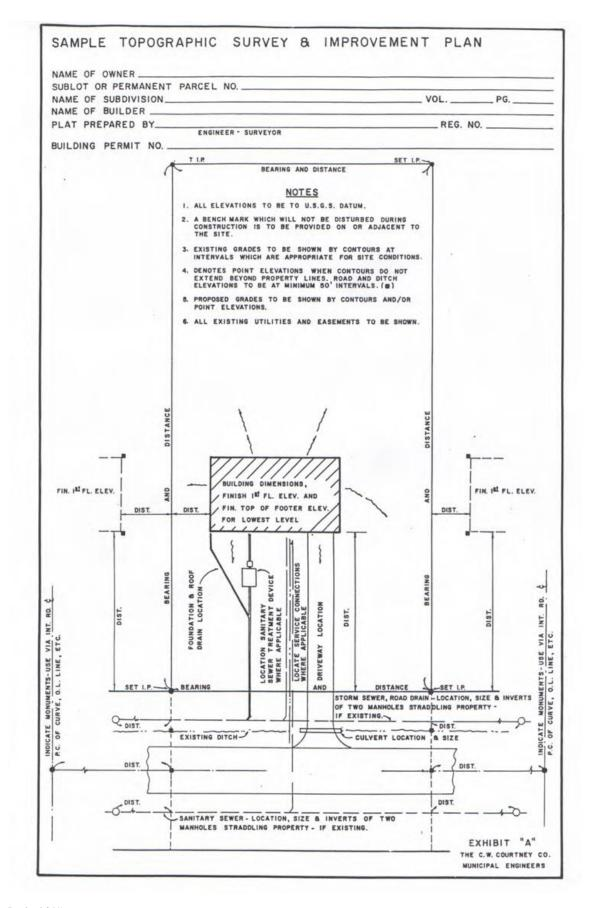
Filing fees:

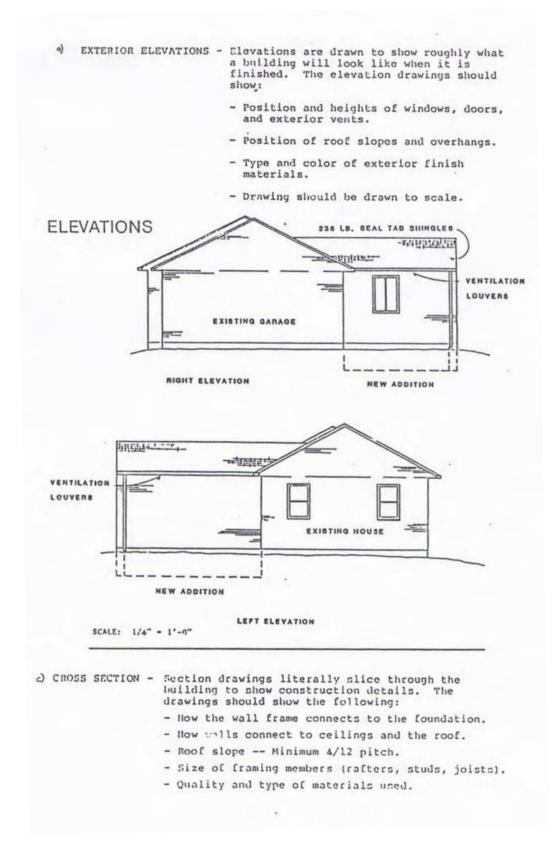
Residential	
New single-family dwellings	\$100.00 each
Residential Code Plans Examination	\$100.00 each
Residential additions/alterations	\$ 30.00 each
Residential Code Plans Examination	\$ 25.00 each
Non-residential	
Non-residential structures, signs	\$100.00 each
Non-residential Code Plans Examination	\$100.00 each

# **Definition of Drawings**

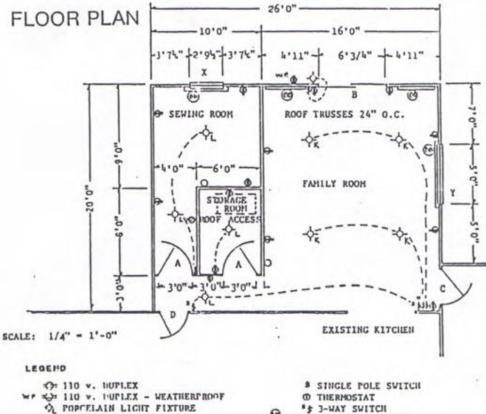
- SITE PLAN Λ site plan is required to show the following information:
  - Location of all streets and proposed structures.
  - ' Setbacks of Structures front, side and rear distances of structures from property lines.
  - Drainage Information location of swales, sump pumps, yard drains.
  - Dimensions of lot and structures.







- FLOOR PLAN The floor plan will show permanent or structural elements of your new construction, including the following:
  - Dimensions and shape of rooms, walls, doors and windows.
  - Plumbing fixtures like bathtubs and toilets.
  - Electrical outlets and switches.
  - Closets and built-in counters.
  - Rooms should be labeled and plans must be drawn to scale.



♦ POPPELAIN LIGHT FIXTURE
♦ RECESSED LIGHT FIXTURE

THERMOSTAT

DOOR SCHEDULE

(SD) SMOKE DETECTOR

HARK	QUANTITY	SIZE	TYPE	MATERIAL	NOTES:
٨	2	1-3/8 x 36 x 6-1/8"	INT.	BIRCH	PREHUNG - HOLLOW
8	1	2 x 6-3/4 x 6-3/4"	EXT.	WOOD	ANDERSON DOUBLE INS.
C	1	1-3/4 x 36 x 6'	EXT.	SOLID CORE	FIRE-RATED
D	1	1-3/8 x 30 x 6'	EXT.	SOLID CORE	EXISTING

#### WINDOW ACHEDULE

HARK	QUANTITY	S17.E	TYPE - REMARKS
x	1	2-1/2 × 3-5/8"	DOUBLE INS CASEMENT -PELLA
۲	1	5-6" x 3-5/8"	DOUBLE INS CASEPOINT -PELLA

